Published online 2018 December 16.

Research Article

Modelling the Relationship Work-Family Conflict with Job Incidents to Mediating of Stress (Case Study: Light Fiber Project of Tehran-Shahrood)

Kianoosh Pakpanah¹, Behnoush Khoshmanesh^{2,*} and Fatemeh Razavian²

¹Department of Environment, Tehran-East Branch, Islamic Azad University, Tehran, Iran ²Department of Environmental Engineering, Parand Branch, Islamic Azad University, Parand, Iran

^{*} Corresponding author: Department of Environmental Engineering, Parand Branch, Islamic Azad University, Parand, Iran. Tel/Fax: +98-9122099644, Email: b.khoshmanesh@rkiau.ac.ir

Received 2018 September 10; Revised 2018 October 09; Accepted 2018 October 24.

Abstract

Background: Work-family conflict, as a social parameter, can affect the concentration of individuals and the health of workers. **Objectives:** The purpose of this study was to provide a model of work-family conflict theory and occupational accidents by taking into account important parameters such as job stress in one of the optical fiber transmission line projects.

Methods: The statistical population of the study was the staff of Tehran-Shahrood optical fiber transmission line. The present study was a correlational study on the descriptive/analytical cross-sectional type. A total of 225 individuals were selected as the statistical population. The 4-part questionnaire, including demographic questions, 18 questions regarding work-family conflict, 15 questions regarding job stress, and 39 questions regarding occupational accident were completed by the subjects. Data obtained from this study were analyzed by the PLS-SEM software, and the corresponding model was presented.

Results: The results of the study indicated that the proposed model well covered the indices of fit, and the factor loading of all parameters was significant. In addition, high-coefficient job stress could affect accident susceptivity and accident occurrence. **Conclusions:** The reduction of work-family conflict, as a social indicator, which is a prerequisite for stress occurrence, can be effective in reducing the rate of occupational accidents, and the management system of organization can improve the safety level of the employees through optimal management of this important factor.

Keywords: Work-Family Conflict, Job Stress, Occupational Accidents, Optical Fiber Line

1. Background

In today's competitive world, industries are the most economically efficient factors in societies, which may lead to the expansion and development of these societies and increase their productivity and economic growth. Besides the positive impact of Industrial development and the advancement of technology, there are some negative aspects and complications, such as increasing environmental pollution, job accidents, and diseases, which in fact are the consequences of the development of industry and technology that threaten human life. It is important to note that most people in the world (more than 58%) spend onethird of their life at work (1). Some of these risk factors are: Stress, work-family conflict, work-job rewards, and job imbalance (2). The conflict of work-family is a kind of conflict between the role in which the pressures from job and family roles are disparate from both sides or at least in some

ways. This means that it is difficult to play a job or family role. When two or more roles are taken by one person, a conflict occurs between the role where the work-family conflict is one of those conflicts (3). Job stress is a condition of work-related anxiety and stress that affects the mental and physical health of a person. It can also affect the person's behavior in the job (4). Highly stressed working environments can have a negative impact on the persons safety and their safe behavior as well as increase the risk of injury (5). Stress is the force that changes its shape when it comes to pressure on a set. Job stress is the interaction between working conditions and individual characteristics, thus, the demands of the workplace are more than the person can handle. When a job becomes stressful it does not provide sufficient incentives and support for an individuals' job needs, such as a safe working environment (6). The annual economic cost of work-related accidents and injuries in the United States is estimated to be around 142.2

Copyright © 2018, Jundishapur Journal of Health Sciences. This is an open-access article distributed under the terms of the Creative Commons Attribution-NonCommercial 4.0 International License (http://creativecommons.org/licenses/by-nc/4.0/) which permits copy and redistribute the material just in noncommercial usages, provided the original work is properly cited.

billion dollars, while four million non-fatal accidents and 5734 deaths occurred in 2015 (7, 8). Therefore, 80 working days were lost due to these injuries (7). According to the available statistics in Iran, the job accidents increased from 15552 cases in 2000 to 16745 cases in 2003, in which the percentage increase number was 7.67% (9). Job injuries have an impact on families. For example, Morse, Dillon, Warren, Lonestine, and Warren stated that the ratio of divorce in damaged workers is bone-in compared to healthy workers 1.9 (10). To prevent these accidents, finding the real causes of them is required. There is no single reason for these accidents, not only can it be due to job conditions, many psychosocial factors in working environments can affect the various aspects of worker's health. Researches show that these factors play a very important role in the occurrence of accidents (11). Psychosocial risks are among the most important emerging risks in working environments, like work-family conflict, working life quality, and stress, which might result in unreasonable and out of control behavior in working environments (12). According to the report of South Korean Occupational Health and Safety Agency, work-related deaths in this country, in 2010, were about 1800 cases, which cost \$2 million in South Korea and \$5 million in the United States. According to the information of the International Labor Organization in 1994, the reported fatal job accidents were 14 deaths per 100000 of the population and the total number of fatal accidents were 335000 cases. According to the report of Lee et al. around 33% to 69% of these accidents will never report in job accident reports (13). According to the report provided by EME countries that included Western Europe countries, North America countries, and Japan, the job accident rate was around 62%, while in India and some other countries it was reported to be close to zero; however, according to the International Labor Organization, these statistics are not real (14). The purpose of this research is to survey the psychosocial factors (stress, work-Family conflict), and evaluate the relationship of these factors with job accidents among the workers of a construction project of fiber optic cable located between Tehran and Shahrood. Therefore, by determining the factors affecting these variables, we will take steps to improve the quality of work environments. Figure 1 shows the proposed pattern in this present research.

2. Objectives

The present correlation research is a type of sectionalanalytical study, which is conducted with the aim of PLS path modeling of the relationship between the workfamily conflict and job accident with mediating role of stress, to provide a model for job accidents among the workers of fiber optic cable project. The objectives of this research include: (1) To examine the relationship between work-family conflict with the potential of the accident; (2) to examine the relationship between stress and the potential of the incident; (3) to examine the relationship between work-family conflict with the stress; and (4) to examine the role of mediation of stress between work-family conflict and the potential of the incident.

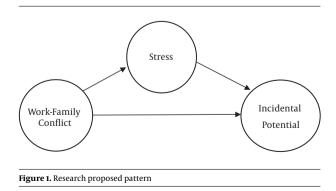
3. Methods

3.1. Study Area

This research was conducted in a constructive project of a fiber optic cable located between Tehran and Shahrood, for a period of one year.

3.2. Sampling and Analytical Methods

This under research population is a set of real or hypothetical members who have measurable characteristics and the research results can be generalized to them. The target population in this research include all employees. The total population in this research is 600 people. Hair et al. suggests that the sample size can be driven by the following steps in a structural equation modeling technique: The statistical significance level (0.05), statistical power (0.8), the low R-squared values in the model (R^2) , and the maximum number of arrows pointing to a hidden variable in the partial least squares structural equation modeling (PLS-SEM) path model (15). Accordingly, when the maximum number of the independent variables in this measurement and structural model is two, to reach an 80% statistical power and to obtain an R-squared value (R²) equal to 10% (with 5% error probability), the minimum size of the required population is 110. Considering this fact that the higher sample size increases the accuracy (compatibility) of partial least squares structural equation modeling estimates (16), the sample size, which is randomly selected, is 225 employees.



The PLS-SEM3 method has been used for modeling the above-mentioned connections. The procedure used for PLS-SEM is (1) compilation of the structural model; (2) compilation of measurement models; (3) data collection and analysis; (4) estimation of SEM-PLS Model and Algorithm; (5) evaluation of PLS-SEM results for measurement models; (6) evaluation of PLS-SEM results for structural model; and (7) results analysis. The path models are made up of two components, the structural model, also called in the PLS-SEM, the inner model, describes the relations between the variables, and the measurement model, external model, shows the corresponding in the relationships between the variables and the measurements. Both measurement and structural models must be evaluated in this method to prove the validity and reliability of the results. The steps are as following:

3.3. Measurement Model Evaluation

3.3.1. Individual Item Reliability

The reliability of each item refers to the factor load of each of the observed variables. In addition, it is also used to determine if the measurement indicators (observed variables) are acceptable to measure hidden variables; the 0.6 acceptable minimum value represents a moderate mean level. These values are determined by the software.

3.3.2. Composite Reliability (Syntactic Stability of Each Structure)

This test seeks to prove the existence of an internal consistency between the model's reagents, its value is obtained by the Equation 1. λ I is indicated as a load of each reagent and var (ε i) is indicated as a variance of each reagent. Values above 0.6 are acceptable.

$$p_{c} = \frac{\left(\sum \lambda_{i}\right)^{2}}{\left(\sum \lambda_{i}\right)^{2} + \sum_{i} var\left(\epsilon_{i}\right)}$$
(1)

3.3.3. Convergent Validity (Average Variance Extracted)

Convergent validity is the third criterion used to fit measurement models in the partial least squares method. The mean of the variance extracted shows the correlation of a structure with its own indices. The mean value of the extracted variance is high (0.5), which is an acceptable convergent validity.

3.3.4. Differential Validity

The Fornell-Larcker criterion is a conservative approach to differential judgment. This root-meanness criterion (root) compares the AVE value with the correlation between the variables. Specifically, the root of each construct AVE must be greater than the highest correlation of that

structure with other model structures. The logic of this approach is based on the assumption that a structure should share more variance with corresponding reagents to other structures (15).

3.4. Structural Model Evaluation

3.4.1. Evaluating the Structural Models for Collinearity Issues

It occurs when two or more independent variables are highly correlated and when the variance inflation factor (VIF) is greater than five or the tolerance is greater than 0.2.

3.4.2. Evaluating the Significance of Coefficients

In order to investigate the existence or non-existence of the relationship between variables, all of the existing relationships between the variables in the model should be meaningful. For this purpose, at a 95% confidence level, the significance (T) of all paths is compared with 1.96 and values greater than 1.96 are acceptable.

3.4.3. Coefficient of Determination (Evaluation of R^2)

The most common measure used to evaluate the structural model is the coefficient of determination (R^2 value). This coefficient is a precision model for forecasting. Three values of 0.67, 0.33, and 0.19 are introduced as a criterion value for strong, moderate, and weak values.

3.4.4. Evaluating the Effect Size f^2

A change in the value of \mathbb{R}^2 can be investigated when a certain exogenous structure is eliminated from the model to evaluate whether the removed structure has a significant effect on the intrinsic structures. This measure is referred to as f^2 . The size of this effect is calculated using the following Equation 2:

$$f^{2}(x \to y) = \frac{R_{include(x)}^{2} - R_{exclude(y)}^{2}}{1 - R_{exclude(y)}^{2}}$$
(2)

The values of 0.2, 0.15, and 0.35 for f^2 , respectively, show the small, medium, and large effects of exogenous variables.

3.4.5. Prediction Accuracy (Q2)

Data points predict the reflective reciprocation of the intrinsic structures. The analysis of its values is like the values of f².

3.4.6. Goodness of Fit Model (GOF)

To calculate it the Equation 3 should be used (15).

$$GOF = \sqrt{AVE} \times \sqrt{R^2} \tag{3}$$

3.5. Data Collection Tools

The following four questionnaires are used for data collecting:

1- Researcher-made questionnaire to collect demographic information on population, including age, education, marital status, and work experience.

2- Job stress questionnaire (17).

3- Work-family conflict questionnaire (18).

4- Accident proneness questionnaire (19).

The above questionnaires are all standard and have a reference; the Cronbach's alpha value for each of them is calculated to be 0.87, 0.82, and 0.91, respectively.

4. Results

Structural equation modeling (SEM) is used for evaluating the proposed model of the relationship between the work-family conflict and accident proneness with the mediating role of job stress (Figure 2).

4.1. Research Objectives Testing

As shown in Figure 3, except the path from work-family conflict to accident proneness, the level of significance in all paths is greater than 1.96 (15).

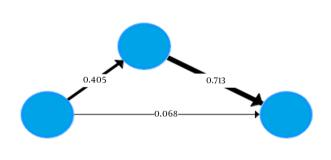
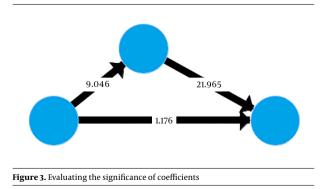


Figure 2. Model of the structural equations of research



4.2. Measurement and Structural Models Evaluation Result

Table 1 shows the results of the test of the measurement and structural model. The three values 0.01, 0.25, and 0.36 are considered as weak, moderate, and strong values for GOF. The achievement of 0.43 indicates the high fit of the research model. Therefore, due to the suitability of this research model, the subsequent calculations and research hypothesis testing can be followed with confidence (20).

4.3. Survey the Significance of Mediator Effects

Step 1: In Figure 4 the significance of the direct effect of work-family conflict and accident proneness without the mediating role of job stress is shown.

Figure 4 shows that work-family conflict has a meaningful relationship with accident proneness.

Step 2: In Figure 3 the significance of the direct effect of work-family conflict and accident proneness with the mediating role of job stress is shown.

Figure 3 indicates the significance of the indirect effect of the work-family conflict on accident proneness.

4.4. The analysis of "Variance Accounted for" (VAF):

To determine the severity of stress, mediating variable's effect the relationship between work-family conflict and accident proneness.

According to Figure 2 (the display of the paths in PLS graph).

 $VAF = (0.40 \times 0.71) / (0.40 \times 0.71 + 0.06) = 0.82$

5. Discussion

Based on the results obtained from software modeling, there is no relationship between work-family conflict and accident potential. In 2011 and the same study, Mc-Namara et al. studied a 150-person community study in Australia with a view to assessing the length of working hours, family-work-life conflicts, and the health of hotel staff in Australia. They found that there is a significant relationship between work-family conflict and individual health, and increasing individual health can reduce conflict. In 2013, Hammig and his colleagues studied the relationship between mental, physical, and mental health



Table 1. Measurement and Structural Models Evaluation Result								
Variable	Collinearity Issues (VIF)					f^2		
	Stress	Incidental Potential	w	-F Conflict		Stress	Incidental Potential	W-F Conflict
Stress		1.19					0.950	
Incidental potential				1.19				
W-F conflict	1					0.196	0.009	
	R ²	Q ²	Com-R	Con-V	GOF		Forner-Larker	
Stress	0.164	0.077	0.939	0.526		0.725		
Incidental potential	0.552	0.276	0.822	0.537	0.43	0.720	0.732	
W-F conflict	-		0.963	0.595		0.330	0.295	0.771

with work-family conflict. This study was conducted in the Swiss industry and its results show that among the 2014 students, there is a significant relationship between conflict and health. The results of this research were contrary to these studies and did not show a significant relationship between work-family conflict and accident potential.

This study also showed that there is a significant relationship between stress and accident potential. Maria Jolie and her colleagues examined the relationship between job stress and occupational accidents in Spain in 2013. The results show that there is a significant relationship between occupational accidents and lack of organizational support as a characteristic of stress. Yong-Seok and his colleagues examined occupational stress as a factor for absenteeism due to accident and illness in 2015. Finally, they found that there was a direct and significant relationship between occupational stress and absence from work due to an accident, this factor could also affect the development of the disease. Linda M. Goldenhar and his colleagues studied the relationship between occupational stress and injuries and similar incidents in the construction industry in 2003. The result is that some stressors such as job requirements, exposure time, and training have a direct relationship with pseudo-accidents and injuries. Other stressors also had an indirect relationship with job injuries. It also showed that occupational stresses, as well as physical and psychological conditions, could be a factor in the occurrence of accidents in the construction industry. All of the above studies show similar results to the results of this study.

The results of the study indicate the relationship between work-family conflict and stress. Darcy et al. conducted a study entitled Work-family conflict: An exploration of the differential effects of a dependent child's age on working parents in 2007, and Hennessy, K. D. and colleagues conducted a study entitled Self-efficacy for managing work-family conflict: Validating the English language version of a Hebrew scale in 2008. The results of these studies, like the present study, confirm this relationship. Regarding the role of the mediator of occupational stress between individual and social factors, the Prechter and Hayes approaches that distribute indirect exclusion sampling are Bootstrap and are quite suitable for PLS-SEM. Variance accounted for (VAF) showed that 82% of the workfamily conflict effect on incident talent is indirectly distinguished by the stress mediator variable, which represents a complete mediation of stress in the relationship between work-family conflict and incident potential.

Acknowledgments

The author would like to thank all participants for their cooperation in the study.

Footnotes

Authors' Contribution: Concept and design: Kianoosh Pakpanah and Behnoush Khoshmanesh; collection and analysis of data: Kianoosh Pakpanah; writing of the manuscript and revision: Kianoosh Pakpanah.

Funding/Support: This research did not receive any grant from funding agencies in the public, commercial, or not-for-profit sectors.

Ethical Considerations: This article is the result of a master's thesis that the code for the approval of the thesis by Islamic Azad University, Tehran-West branch is: 22821214962035.

References

- Atrkar Roshan S, Alizadeh SS. Estimate of economic costs of accidents at work in Iran: A case study of occupational accidents in 2012. *Iran Occup Health*. 2015;12(1):12–9.
- Ernst Kossek E, Ozeki C. Work-family conflict, policies, and the job-life satisfaction relationship: A review and directions for organizational behavior-human resources research. *J Appl Psychol.* 1998;83(2):139. doi: 10.1037/0021-9010.83.2.139.

- 3. Mesmer-Magnus J, Viswesvaran C. The role of the coworker in reducing work-family conflict: A review and directions for future research. *Prat Psychol.* 2009;**15**(2):213–24. doi: 10.1016/j.prps.2008.09.009.
- Netemeyer RG, Maxham III JG, Pullig C. Conflicts in the work-family interface: Links to job stress, customer service employee performance, and customer purchase intent. *J Mark.* 2005;69(2):130–43. doi: 10.1509/jmkg.69.2.130.60758.
- Hoggan BL, Dollard MF. Effort-reward imbalance at work and driving anger in an Australian community sample: Is there a link between work stress and road rage? Accid Anal Prev. 2007;39(6):1286–95. doi: 10.1016/j.aap.2007.03.014. [PubMed: 17920853].
- AbuAlRub RF. Job stress, job performance, and social support among hospital nurses. J Nurs Scholarsh. 2004;36(1):73-8. doi: 10.1111/j.1547-5069.2004.04016.x. [PubMed: 15098422].
- Schulte PA. Characterizing the burden of occupational injury and disease. J Occup Environ Med. 2005;47(6):607-22. doi: 10.1097/01.jom.0000165086.25595.9d. [PubMed: 15951721].
- 8. Tello LM. Theorizing the state of health practices and climate in construction via fourfold structuration. Arizona State University; 2017.
- Azadeh A, Fam IM, Nouri J, Azadeh MA. Integrated health, safety, environment and ergonomics management system (HSEE-MS): An efficient substitution for conventional HSE-MS. J Sci Ind Res. 2008;67:403–11.
- Lawton R, Parker D. Individual differences in accident liability: A review and integrative approach. *Human Factors*. 1998;40(4):655–71. doi: 10.1518/001872098779649292.
- Natvik S, Bjorvatn B, Moen BE, Mageroy N, Sivertsen B, Pallesen S. Personality factors related to shift work tolerance in two- and three-shift workers. *Appl Ergon.* 2011;42(5):719–24. doi:

10.1016/j.apergo.2010.11.006. [PubMed: 21172694].

- 12. Leka S, Jain A; World Health Organization. *Health impact of psychosocial hazards at work: an overview*. World Health Organization; 2010.
- Hämäläinen P, Takala J, Saarela KL. Global estimates of occupational accidents. Saf Sci. 2006;44(2):137–56. doi: 10.1016/j.ssci.2005.08.017.
- Leigh JP, Marcin JP, Miller TR. An estimate of the U.S. Government's undercount of nonfatal occupational injuries. *J Occup Environ Med.* 2004;46(1):10–8. doi: 10.1097/01.jom.0000105909.66435.53. [PubMed: 14724473].
- Hair Jr JF, Hult GTM, Ringle C, Sarstedt M. A primer on partial least squares structural equation modeling (PLS-SEM). Sage Publications; 2016.
- Hair JF, Sarstedt M, Pieper TM, Ringle CM. The use of partial least squares structural equation modeling in strategic management research: A review of past practices and recommendations for future applications. *Long Range Plann.* 2012;45(5-6):320–40. doi: 10.1016/j.lrp.2012.09.008.
- Wooten NR, Fakunmoju SB, Kim HJ, LeFevre AL. Factor structure of the job-related tension index among social workers. *Res Soc Work Pract.* 2010;**20**(1):74–86. doi: 10.1177/1049731509331852.
- Carlson DS, Kacmar KM. Work–family conflict in the organization: Do life role values make a difference? J Manag. 2000;26(5):1031–54. doi: 10.1177/014920630002600502.
- Barkhordari A, Dehghani A, Kianfar A, Mahmoudi S, Aminifard F. Safety performance evaluation using proactive indicators in a selected industry. *J Occup Hyg Eng.* 2015;1(4):49–59.
- Wetzels M, Odekerken-Schröder G, Van Oppen C. Using PLS path modeling for assessing hierarchical construct models: Guidelines and empirical illustration. MIS Quarterly. 2009:177–95. doi: 10.2307/20650284.